sofa CHARLES

Fall in love with its beautiful lines, exciting details and careful seams.



bellus® SOFAS



bellus

A true modern classic

SEAT

HR Foam 35 kg + ERX foam 40 kg covered with 300 g fiber

BACK

Foam 25 kg covered with 300-1200 g fiber

Fixed seat cushions, fixed back cushions

DECO PILLOWS

Not included in this sofa model Additional pillows can be ordered separately

ARMREST

Foam 25-30 kg

FRAME

Plywood + wood + foam 25 kg

LEG OPTIONS



Standard leg: 115 metal height 15 cm

Optional leg: 15 metal

height 17 cm



Optional leg: 51 wooden

height 12 cm

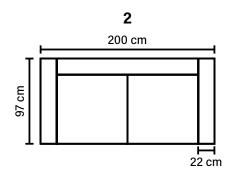
Metal leg colors

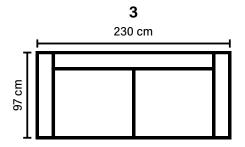


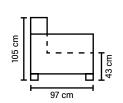


COMBINATIONS

Choose from available sofa models.





















BEECH

Wooden leg colors

WHITE



STEEL